# **Northern Ohio Rail Alliance**

# Aggregating station improvements into a single corridor to create a foundation for growth



2014



### **Northern Ohio Rail Alliance**



 Created April 11, 2014.
 NORA = TMACOG + ECRPC + NOACA (or Toledo, Sandusky & Elyria/Cleveland).
 USDOT recognizes multi-jurisdictional initiatives to pursue megaregion projects.
 Chi-Pitts megaregion: 7<sup>th</sup> largest economy in world; 2<sup>nd</sup> biggest in USA.





### **Ohio's four busiest train stations**

- Toledo, Cleveland, Sandusky, Elyria
- Each has 28 passenger trains arriving/departing each week
- Ridership is growing faster at these stations than others in/near Ohio





### Amtrak ridership growth

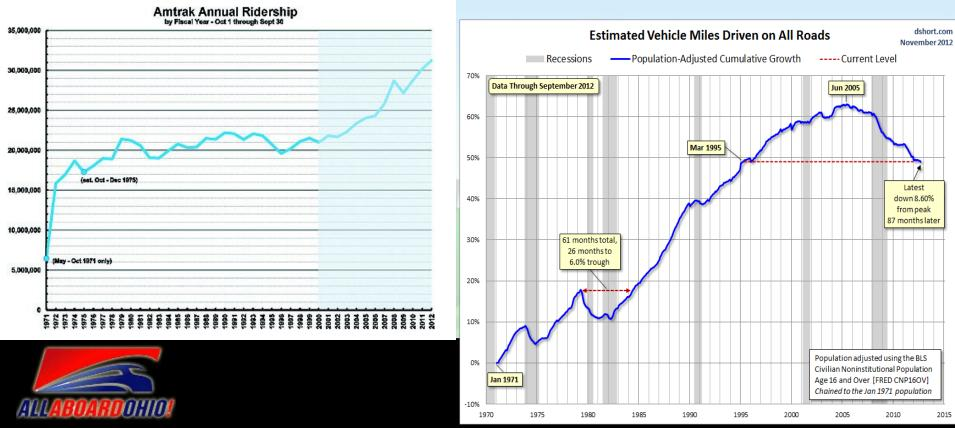
AMTRAK	2008	2013	5-YEAR
<b>STATION</b>	RIDERSHIP	RIDERSHIP	CHANGE
	0.400	0 = 40	- 0 4 0 /
Elyria	3,426	6,548	+91%
Sandusky	5,832	9,591	+64%
Cleveland	36,977	50,940	+38%
Toledo	50,490	68,986	+37%

Source: Amtrak



### Part of a national trend

- Amtrak ridership increased 50% since 2000
- Amtrak would be nation's fourth-largest airline in passengers
- Cost of driving up 71% since 2000 (IRS)
- Miles driven per capita down 8.6% since 2005 (FHWA)



### Part of a national trend

- 2000: 10 airlines  $\rightarrow$  90% of US traffic; 2014: 4 airlines  $\rightarrow$  85% = higher fares
- 3,000 daily US flights cut 2007-2012 (USDOT OIG)
- Of that, 24% were flights <250 miles, 16% 250-499 miles (USDOT OIG)
- Enplanements (2000 vs 2012) at CAK +107%, BUF +22%, YNG +17%, CMH -9%, DTW -9%, FWA -22%, ROC -26%, ERI -28%, SBN -29%, CLE -31%, PIT -59%, CVG -70%, TOL -71% (FAA)





### **Purpose and Need**

- Four Amtrak trains each night pause at Ohio's four busiest stations
- The four trains carried 630,000 riders in 2013 (Amtrak)
- "Capitol Limited" CHI-WDC & "Lake Shore Limited" CHI-NYC/BOS
- Lake Shore is Amtrak's fourth-busiest single round-trip train
- Trains are frequently sold out, HEP limits of locos can't add more cars





### **Purpose and Need**

Amtrak's Lake Shore Limited service (Chicago-Toledo-Cleveland-Buffalo-Syracuse-New York City/Boston) has one eastbound train and one westbound train daily. These two trains average 1,100 riders total each day.

<u>TWO</u> east/westbound *Lake* Shore service trains carry 1,100 people each and every day.





<u>FOUR</u> jumbo jets (333-seat Airbus A340-600, 82% of seats occupied) carry 1,100 people.









<u>TEN</u> regional jets (146-seat, two-class Boeing 737-700, 75% occupied) carry 1,100 people.



<u>18</u> intercity buses (81-seat, double-deck Megabus, 75% occupied) carry 1,100 people.
















# **Purpose and Need**

- Rail corridor through 4 Ohio cities owned/operated by Norfolk Southern.
- NS operates 60-90 freight trains per day = 20,000 truckload equivalents.
- NS is requiring that new or relocated Amtrak stations be designed to process passengers from more than one track.
- Today, only Toledo's station can do this but only at-grade walkways.
- Cleveland, Elyria and Sandusky process from one track.
- This requires Amtrak trains to "slalom" between tracks and rail traffic.

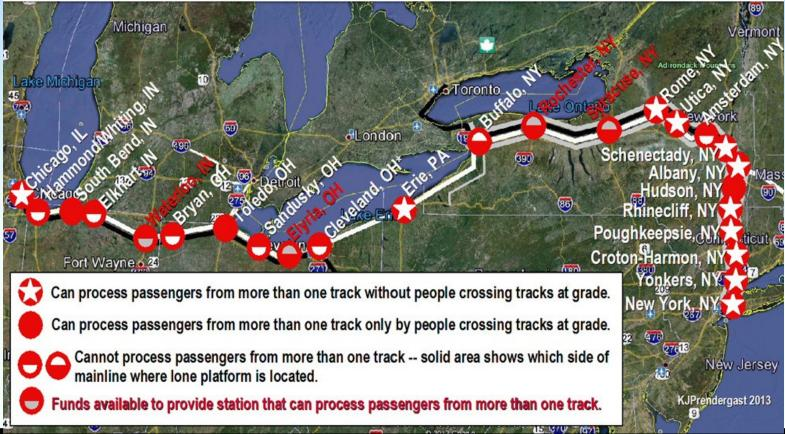









### Chicago-New York City Amtrak station passenger processing capabilities





Crossing over between tracks complicates rail traffic flows

- Every time a train has to cross over between main tracks to serve a station, both main tracks are occupied.
- Opposing rail traffic must stop & wait.
- AAO: design of each station may add extra 5 mins (80 mins total CLE-TOL).
- Likely affects NS's frequent freight traffic in a similar manner.





# Another issue for Northern Ohio stations? Lack of shared station facilities among transportation modes....

- 100 years ago, cities/RRs built Union Stations to unite RR services.
- Same need exists today for bus, rail services.
- Improves passenger connectivity, comfort, convenience.
- Typically boosts ridership, revenue for carriers.
- Creates economies of agglomeration, reduces costs.
- Creates economic clusters that boost "traffic counts" to leverage new commercial activity for cities.





Elyria = 11,500 intercity boardings/year
 (6,500 Amtrak, 5,000 Greyhound)
 > Bar Harbor, ME Airport



NOTE: Bus ridership estimated.



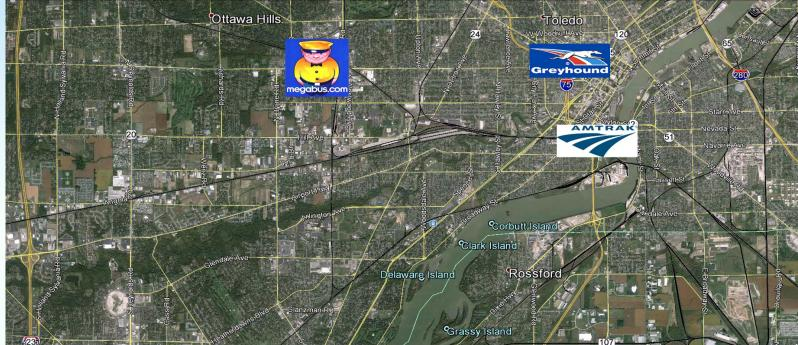
 Sandusky = 197,500 intercity/regional boardings/year (180,000 Jet Express, 10,000 Amtrak, 7,500 Greyhound)
 Montgomery, AL Airport



NOTE: Bus ridership estimated.



Toledo = 370,000 intercity boardings/year
 (180,000 Greyhound, 120,000 Megabus, 70,000 Amtrak)
 > Key West, FL Airport



NOTE: Bus ridership estimated.



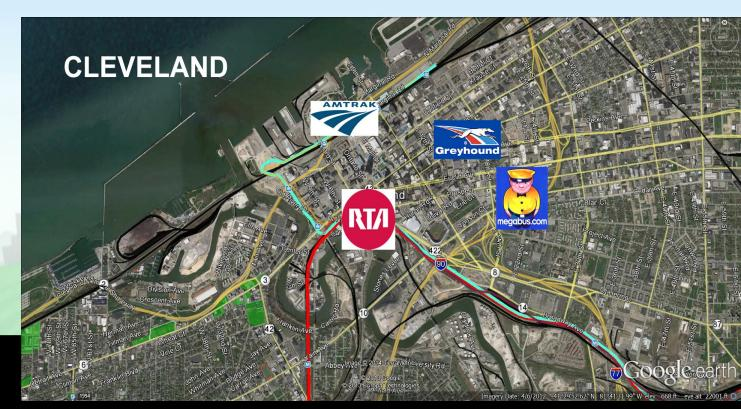
**Cleveland = Intercity/regional transportation boardings/year:** 

- ✓ Greyhound: 250,000
- ✓ Megabus: 180,000
- ✓ Amtrak: 50,000
- ✓ AND transit to "collar counties"....
  - Laketran Cleveland Commuter buses: 185,000
  - Akron Metro RTA North Coast Express: 105,000
  - SARTA (Canton) Cleveland Express: 10,000 (est.)
  - PARTA (Kent) Cleveland Express: 5,000 (est.)
  - AOS Airport-Oberlin Shuttle: 5,000 (est.)



That's 480,000 intercity boardings/year scattered in downtown Cleveland, plus another 310,000 regional transit riders to NE Ohio cities up to 60 miles away.

In other words, there are as many travelers boarding medium- & long-distance buses/trains in downtown Cleveland as boarding planes at Akron-Canton Airport.







#### ← <u>St. Louis Gateway Station</u>

- Amtrak trains
- Amtrak Thruway buses
- Greyhound buses
- MetroLink light rail
- ✓ MetroBus (18 routes)
- Madison County Transit (6 routes)

#### <u>Milwaukee Intermodal Station</u> $\rightarrow$

- ✓ Amtrak trains
- Greyhound buses
- ✓ Megabus buses
- ✓ Jefferson Lines buses
- Indian Trails buses
- Lamers Connect buses
- Milwaukee County Transit #57 bus







#### ← Champaign-Urbana Illinois Terminal

- Amtrak trains
- ✓ Greyhound buses
- Megabus buses
- ✓ Burlington Trailways buses
- Champaign-Urbana MTD (7 bus routes)

#### Lafayette, IN <u>Riehle Plaza Transfer Center</u> $\rightarrow$


- ✓ Amtrak trains
- Greyhound buses
- ✓ CityBus (10 routes)





#### **TOLEDO MLK Plaza Station**

- Amtrak trains
- Amtrak Thruway buses
- TARTA (2 routes into station, 4 more nearby)
- Greyhound at Express Building?
- Megabus at curbside (no waiting room privileges)?





**Express Building at left** 



#### **SANDUSKY NYC Station**

- Amtrak trains
- STS-SPARC bus station
- Greyhound at vacant Express Building?
- ✓ Shuttle bus to FRMC & ferry terminal?







the second

#### **ELYRIA Lorain County Transportation Center**

- Lorain County Transit #51 bus route
- Greyhound
- Amtrak trains?
- ✓ AOS to Oberlin and Cleveland Airport?

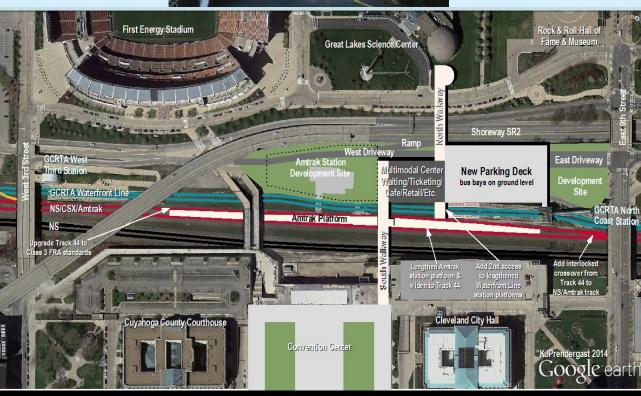


#### **CLEVELAND** Lakefront Multimodal Station

- Parking Deck
- ✓ Walkways
- ✓ Bike station
- Tour bus parking bays
- Akron Metro RTA buses?
- Amtrak trains?
- ✓ GCRTA light-rail trains?
- ✓ GCRTA buses/trolleys?
- Greyhound buses?
- ✓ Laketran buses?
- Megabus buses?
- PARTA buses?
- ✓ SARTA buses?

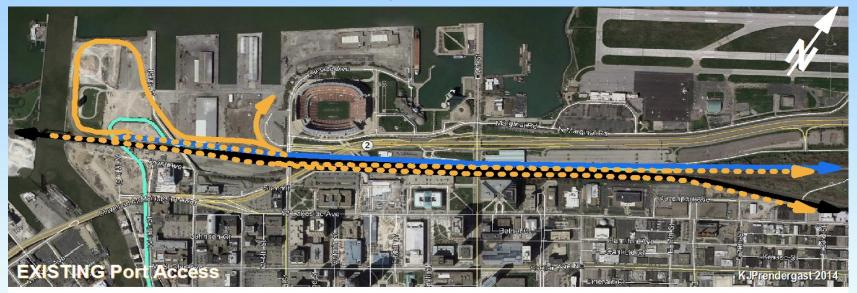


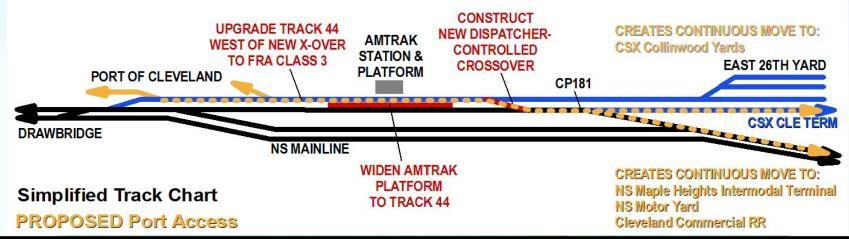






### **Cleveland station project improves port access**







### **Station-area development**

- Every \$1 invested in rail/transit generates \$3 in economic benefits (USDOC).
- TOD = higher net fiscal benefits for local govts than road-oriented spinoff development (USPIRG).
- TOD creates more walkable, sociable, vibrant, less polluting environments (T4A).





# **TIGER VI**

- In the 2-year (FY13-14) MAP-21 federal transportation authorization, TIGER authorized only in FY2013 (at \$474m).
- Fortunately in Congress' bipartisan budget deal OK'd by Conference Committee Jan. 15, TIGER VI appropriated at 20% more than FY2013 amount, or \$600 million.
- Of 50 TIGER V awards (\$9.5m avg) in Sept. 2013, 13 rail (passenger/ freight/both) awards totaled \$121.3m (\$9.3m avg).
- Cities may pursue station projects individually, but TIGER was created for multi-modal, multi-jurisdictional projects.



## Iowa may return \$53 million in FRA funding

- FRA awarded \$87m to Iowa DOT in 2010 for new Chicago-Quad Cities rail service to be extended 60 miles to Iowa City.
- Funding has not been obligated due to lack of action by lowa and to rising costs (\$90m rising to \$125m).
- And \$34m of FRA \$\$ reprogrammed to help fund Chicago-Quad Cities, raising lowa's \$\$ contribution to \$72m.
- The \$53m may be made available by FRA again, but kept in Midwest?



### When will we know?

- "If Iowa doesn't move forward in the next legislative session, the \$53 million in federal funds set aside for construction in Iowa may be lost." (SOURCE: Waterloo-Cedar Falls Courier, Dec. 23, 2013)
- By law, lowa's legislative session is 100 days, ended April 22, 2014.
  (SOURCE: https://www.legis.iowa.gov/DOCS/Schedules/SessionTimetable.pdf)
- ✓ Iowa did not budget any matching funds to retain the federal rail grant.





### **Planning & process**

• Project planning, including environmental documentation, must be completed prior to application for federal funds.

- Projects may be submitted separately to USDOT for TIGER VI \$\$ by project sponsors.
- For FRA HSIPR \$\$, a joint (or aggregated) application for "Corridor Project" program \$\$ will likely be needed.
- Eligible applicants for FRA HSIPR \$\$: Amtrak, states, compacts of states or state-chartered agencies.





# **All Aboard Ohio**

850 Euclid Ave., Suite 1026 Cleveland, OH 44114 (216) 394-0012 office (216) 288-4883 cell

info@allaboardohio.org www.allaboardohio.org

