Progress Report Directions

Start the "new" year doing progress reports with the children. This will give you a visual on what the children already know, and what they would need to learn before entering kindergarten.

Check with your local school district and see what requirements are needed for each child to enter kindergarten. This will give you the guidelines on what to work on with each child.

Print up the following sheets. 1 set per child. Take a few days to test the children and mark down the information. This would be good to do every 6 months. Below are a few ideas in storing the children's progress reports.

- Store the papers in a small vanilla envelope
- 3 ring binder with page protectors
- File folders

You can send the information home with the children so parents can view their progress, or hold a conference with the parents.

Note: If you send home with parents, send the forms home in a vanilla envelope. Make sure parents know that everything needs to be returned. Holding a conference ensures that paperwork will stay in your procession.

Easing the Transition from Preschool to Kindergarten

If you have ever made a move from one location to another or separated from friends, you know how hard a transition can be. Going from a known, comfortable environment to one that is different and unfamiliar can be very stressful. This is often how young children feel as they move from preschool to kindergarten. The purpose of this information is to help parents ease this transition.

For young children, the transition from preschool to kindergarten may be met with a mixture of delight and concern. On the one hand, there is the pleasure of accomplishment as they move on to something new. On the other hand, there may be some anxiety over leaving friends and teachers that they know and love, for something less familiar.³

For parents, there is the pride that comes with seeing their child grow to meet new challenges, yet there is also a concern for how their child will cope with the change and what this situation may bring to their role as parents.

When early childhood educators take the time to help facilitate transition, there are benefits for children, parents, and teachers.

For Children

When preschool and kindergarten teachers help children move more easily into a new environment, the results for the children may include:

- continuity with earlier educational experiences;
- increased motivation and openness to new experiences;
- · enhanced self-confidence;
- · improved relations with other children and adults; and,
- a greater sense of trust between teachers and children.

For Parents

If parents are involved with teachers in providing a smooth transition for their children, the parents gain:

- · increased confidence in their children's ability to achieve in the new setting;
- improved self-confidence in their own ability to communicate with educational staff and to effectively influence the educational system;
- a sense of pride and commitment in their ongoing involvement in the education of their children; and.
- · a greater knowledge and appreciation of early childhood programs and staff.

Child Care Ready for Kindergarten

Readiness

What is School Readiness?

- School readiness means having the ability to learn and cope with the school environment without undue stress.
- A child's intelligence plays only a minor role in his or her ability to cope with the school day.

Characteristics of Child Ready for Kindergarten

Social Emotional

- Ready to separate from family.
- Ready to trust adults in school
- Ready to learn how to share
- Ready to learn how to wait
- Ready to assume responsibility and independence
- Ready to handle situations, emotions, fears
- Ready to follow teacher's agenda

Intellectual

- Interested in print, alphabet letters
- Interested in listening to stories and music
- Eager to learn and engage in new activities
- Interested in talking about ideas
- Interested in math concepts numbers, comparisons, shapes

Motor/Neurological

- Ready to hold writing tools
- Ready to use scissors
- Ready to button, zip own clothing
- Ready to attend to tasks for 15-20 minutes

Observation 3 – Ring Binder Covers Sheets

The following 2 sheets are cover sheets for infants -2, and 3-5 year olds. These can be printed up and placed in the front sleeve of a 3 ring binder. Some 3 ring binders come with the clear cover over the front. This is where you can place these covers. Print up on white card stock to make easier to slip into the front pocket.

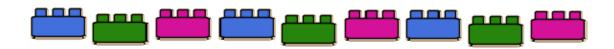
Note: There are observation cover sheets in the School Daze Templates folder. These are in Microsoft format for you to add your child care name, to personalize the form.



Observing and Recording Child Care

Ages Infant - 2 Years





Observing and Recording Child Care Name

Ages 3 Years - 5 Years





Conference Form

The following sheet is to use if you hold conference with parents. This will give you written records of what was discussed and any notes.

During each conference, have some finished work of each child that you can give to the parents to bring home. Samples can include scissor skills, coloring, writing, etc.

Note: There is a conference sheet in the School Daze Templates folder. These are in Microsoft format for you to add your child care name, to personalize the form.

You need to have a Microsoft program to open these files.

Parent-Provider Conference Record



Child's Name					
Initial Conference (Interview) Date:					
Date of En	rollment:				
At least two	o conference	es are offe	ered annually. The initial interview counts as a conference.		
Date Offered Held Time Remarks					

Record each conference offering and indicate if not accepted.

Progress Report Forms

The following 7 sheets are to be used to record children's progress. The 1st 4 sheets are to be printed up on white card stock – back to back. Making sure the 1st sheet is the front sheet. Fold in ½ and place sheets together. These are a perfect size for a small vanilla envelope.

The 2nd set of sheets is to record the children's letter, colors, numbers and shape knowledge. When recording information, each time use a different color pen and write the date and what information they know. This will show you at a glance what the children knew at the 1st testing, 2nd testing, and so on.

Note: The 2nd testing sheets give you the option of testing the children for beginning sounds.

PARENT'S COMMENTS (PLEASE DATE)	
	PROGRESS REPORT FOR
Please acknowledge your inspection of this report by signing. Your signature does not indicate approval or disapproval of the contents of this progress report. Signature of Parent or Guardian	CHILD'S NAME
1.	DATE
2	
3	
4	SIGNED

PHYSICAL DEVELOPMENT'S

Large Muscle Coordination	1	2	3	4
Bounces a ball and catches it				
Walks in a straight line				
Skips in rhythm				
Manipulates stairs, alternating feet				
Hops				
Walks a balance				

METHOD OF REPORTING

VG – Very Good NI – Not Introduced Yet

 $G-Good\ Progress \qquad NE-Not\ Expected$

L – Limited Progress

Auditory Perception	1	2	3	4
Recognizes same/different sounds				
Recognizes rhyming sounds				
Repeats a rhythmic pattern				
Follows basic oral directions				
Attentive in a large group				
Visual Perception	1	2	3	4
Matches basic colors				
Matches basic colors and sizes				
Names basic colors				
Recognizes like objects				
Recognizes printed name				



Language	1	2	3	4
Speaks clearly				
Uses spoken language for a variety of purposes				
Follows and gives simple directions and instructions				
Ask and answers questions				
Uses appropriate volume and speed when they talk				
Uses language to express and describe their feelings and ideas				





Small muscle coordination	1	2	3	4
Holds and uses a crayon				
Holds and uses a pencil				
Holds and uses scissors				
Traces a line accurately				
Strings beads				
Dominant handRight Left				

Social Development	1	2	3	4
Shares with classmates				
Take turns with classmates				
Respects property of others				
Good relationship with adults				
Takes part in group activities				
Helpful to others				



Emotional Development	1	2	3	4
Aware of feelings of others				
Has a sense of humor				
Not excessively shy				
Tries to solve problems				
Assumes responsibilities				
Makes decisions independently				
Speaks in front of a group				
Seeks adult help when needed				



Name _____

Recognizes Colors

White
Black
Green
Orange
Red
Brown
Purple
Blue
Yellow
Pink
Gray

For use by Child Care Provider / Preschool

Date of 1st testing ______

Color of pen _____


Date of 2nd testing _____

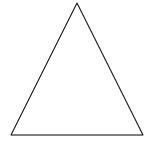
Color of pen _____


Date of 3rd testing _____

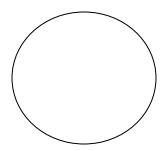
Color of pen _____

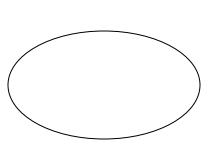
Recognizes Shapes






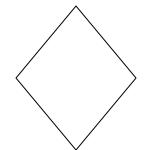












Name _____

Recognizes Number Recognizes Number of Objects

Recognizes Alphabet

Аа	Νn
Вb	Оо
Сс	Рр
Dd	Qq
Еe	Rr
Ff	Ss
G g	Τt
Ηh	U u
Li	Vv
Јj	W w
Kk	Хх
LI	Υy
M m	Ζz

	0
	1
	2
	3
	4
	-
	5
	6
	7
	8
	9
	3
	10

For use by Child Care P Preschool	rovider /
Date of 1 st testing	

Color of pen _____

Date of 2nd testing _____

Color of pen _____

Date of 3rd testing _____

Color of pen _____

Recognizes Name ____ Number of Recognizes Objects Number Recognizes Alphabet - Column 1 Beginning Sounds - Column 2 1 2 1 2 Nn A a Bb Оо Pρ C c Qq D_d Еe Rr Ff Ss T t G g Ηh U u Ιi V v For use by Child Care Provider / **Preschool** Jј Ww Date of 1st testing _____ Color of pen _____ Κk X xDate of 2nd testing _____ Color of pen _____ LI <u>Y y</u> Date of 3rd testing _____ ZzM_m Color of pen _____

1

2

3

4

5

6

7

8

9

10

Name	For use by Child Care Provider / Preschool
Words That Start with the Letter:	Date of 1 st testing
A	Date of 2 nd testing
B	Color of pen
C	Date of 3 rd testing
D	
E	Q
F	R
G	S
	T
l	U
	V
	W
L	X
	Y
	Z
O -	Comments:
P	
1 – 2 – 3 Learn Curriculum	

Parent Survey

Parent survey's are a great way to find out how you are doing, and if there are any changes needed in your child care / preschool environment.

The following sheet, print up and give to the parents along with an envelope. Have them fill out, and return the envelope.

When you receive all the surveys back, read and decide what improvement's you will like to make to your child care based on the feed back. There is also a "Parent Survey Improvement Plan sheet" for you to print up and use.

Note: There is a parent survey and parent survey improvement plan form in the school daze templates. This is for you to add your own child care / preschool name. You need to have a Microsoft program to open these files.



Child Care Parent Survey

~Coloring your Child's World all the Colors of the Rainbow~

Needs improvement		good	very good	, ,			
1	2	3	4 5	5			
Please rate our playroom environment.		Pleas	se rate our learning environment.				
Playroom space / arrangement.			Curriculum provides developmer appropriate activities.	ntally			
Learning tools, books, toys.							
Bathroom.			Activities include a variety of lear materials/choices.	ning			
General cleanliness.			Books and language activities are offered and encouraged.	е			
Safety.			Children receive preparation for				
			Children receive preparation for kindergarten.				
Please rate my social environment.		Misc	c. rating.				
Welcoming to children.		IVIISO	. raung.				
Welcoming to parents / caregivers.			My child enjoys being in the prog	ıram.			
Show respect and affirmation for ea	ach		My child can choose from a varie activities.	ty of			
Children are learning social skills.			There is adequate daily commun	ication			
Overall, I would rate m	у ехр	erience as a	1				

Thank you for taking the time to fill out this survey. Please put any additional comments on back.

NO

I would recommend this child care to others YES



Child Care Parent Survey Improvement Plan For _____

~Coloring your Child's World all the Colors of the Rainbow~

Number of Families	_ Num	nber of Survey's Returned	-
Classroom Environment	1	2 – 3	4 – 5
Playroom space / arrangement			
Learning tools, books, toys			
Bathroom			
General cleanliness			
Safety			
Improvement Plan:			
Social Environment	1	2-3	4-5
Welcoming to children			
Welcoming to parents			
Shows respect for each child			
Children are learning social skills			
Improvement Plan:			

Learning Environment	1	2 – 3	4 – 5
Curriculum appropriate activities			
Variety learning materials			
Books and Language offered			
Kindergarten preparation			
Improvement Plan:			
Misc. Rating	1	2 – 3	4 – 5
Child enjoys program			
Variety of activities for child			
Adequate communication			
Improvement Plan:			
Plans for additional comments: _			

Child Care Accident Log

Print up form and use to keep track of accidents.

Note: There is a accident log form in the school daze templates. This is for you to add your own child care / preschool name. You need to have a Microsoft program to open these files.

Child Care

Accident Log

(For tracking accident occurrences over time. This form should be kept confidential.)

Child's Name	Child's Age	Date of Accident	Time of Accident	Where Accident Occurred	Type of Injury	Parent Notified	Doctor Notified	Child Released to Parent	Child Released to EMT	Child Kept at Child Care